

# Thank You to All Our Sponsors!

# Platinum Sponsors & Membership Partners



















**Collegiate** 

EASTERN HAY CO.



OFFICIAL HELMET AND GLOVE

**OFFICIAL SADDLE** 

OFFICIAL HAY SUPPLIER

OFFICIAL HORSE CLOTHING

# Gold Sponsors

# Silver Sponsors













# Bronze Sponsors









## Supporting Sponsors



















# Affiliates

















Media Partners









# Never Quit Learning


— with


The American Quarter Horse Journal


- and the

AQHA Premier eBook Library









Learn more and enjoy these great resources.

Available exclusively to all AQHA members





Bringing the joy of horse sports to as many people as possible, US Equestrian is pleased to offer free Fan Memberships to all IHSA riders, coaches, parents, and staff.

Become a member today by visiting usef.org and use promo code IHSA21.

# Show Information



IHSA EXECUTIVE DIRECTOR Peter Cashman

JUDGES Hunter Seat: Bob Crandall

Western: Courtney Fuller

SHOW MANAGER Kelly Francfort, IHSA Vice President

IHSA NATIONAL STEWARD Sherri West

HUNTER SEAT TESTS IHSA Hunter Seat Committee

Eddie Federwisch, IHSA Hunter Seat Committee Chair

JUMP COURSE DESIGNER Richard Luckhardt

**IHSA Zone 1 Region 5 President** 

WESTERN PATTERNS IHSA Western Committee

Amanda Ellis, IHSA Western Committee Chair

HORSEMANSHIP CHALLENGE Cricket Stone Morris, IHSA National Secretary

ENTRY INFORMATION Entries will be open from March 22-31, 2021.

All entries shall be submitted through

DigitalHorseshow.com. Click on Compete and

Register then choose IHSA Online Horse Show. Riders

will upload videos of the appropriate

test/pattern/course. Please see video guidelines.

VIDEOS TO BE ENTERED March 22-31, 2021

ENTRY FEES \$28 per class payable to DigitalHorseShow.com.

Payment should be made online through

DigitalHorseShow.com.

ALL ENTRY FEES ARE NON-REFUNDABLE ONCE THE SHOW HAS CLOSED. Should an individual or team enter the horse show and/or upload a video by mistake, entry fees may be refunded only during the entry period.

Please contact <u>support@horseshow.live</u> for

assistance

# Show Information



#### **ADDITIONAL INFORMATION**

Questions concerning the prizelist and its content may be directed to Kelly Francfort at <a href="mailto:klfrancfort@gmail.com">klfrancfort@gmail.com</a>.

Questions or technical issues associated with entries or uploading videos may be directed to <a href="mailto:support@horseshow.live">support@horseshow.live</a>.

# Series Awards

Series Awards will be given to the highest scoring teams and individual riders both in Western and Hunter Seat,

Teams must participate in at least two of the three online shows. If a team participates in the entire series, the team's top two scores will count towards the series awards. Champion and reserve champion awards will be presented to the Hunter Seat and Western teams who have the highest accumulated points.

Individual High Point Rider Series Awards will be given to both undergraduate and alumni. Riders must compete in two of the three online shows. There must be three (3) in a class for points to count towards Series Awards.

#### **IHSA ONLINE SHOW SERIES**

- Inaugural Online Horse Show Nov. 2-22, 2020
- Spring Showcase I Feb. 15-25, 2021
- Spring Showcase II Mar. 22-31, 2021 (target results date Apr. 12)

# Horsemanship Challenge

Put your horsemanship to the test! This challenge class will recognize equestrians who have exceptional horsemanship knowledge. There is no entry fee for this class.

Submit your answers to the challenge questions in a video that is under 3 minutes in length. Winners will be announced during the Results Celebration.

# Let USHJA Help You Achieve Your #EducationGoals



With numerous educational opportunities offered across the country and online, check out these exciting USHJA programs, clinics, grants and scholarships and find the ones that fit your goals!

Lindsay Maxwell Charitable Fund/ USHJA Emerging Athletes Program ushja.org/EAP

USHJA Horsemanship Quiz Challenge ushja.org/HQC

> USHJA Directory of Clinics ushja.org/Clinics

USHJA Gold Star Clinics ushja.org/EmergingJumper

USHJA Recognized Riding Academies ushja.org/RidingAcademy

\$25,000 Hamel Family Scholarship ushja.org/foundation/Hamel Educational Grants and Scholarships available by USHJA Zone ushja.org/Zones

> Educational Resources, Videos and Content ushja.org/BestPractices

Horsemanship Clinics ushja.org/horsemanshipclinics

Webinars ushja.org/webinars

Sport History/USHJA Wheeler Museum ushja.org/wheeler

Save 50% when you upgrade your USHJA Collegiate Membership to a USHJA Associate Membership using the code IHSA2021.

Visit ushja.org for more information and to find more educational opportunities near you!





# Rules & Guidelines



- 1. All participating teams, undergraduate riders and alumni riders must be current members of the IHSA. All appropriate membership paperwork and fees must be submitted prior to participation in the IHSA Online Horseshow.
- 2. Teams and participants should review the DigitalHorseShow.com Terms of Service/Rules & Regulationsfor competition rules and guidelines specific to the online format.
- 3. When applicable, the IHSA Rulebook must be followed.
- 4. Riders must enter at their appropriate IHSA level as per the placement guidelines in the IHSA Rulebook.
- 5. Riders may participate in both the IHSA Online Horseshow and regular IHSA horseshows, where available.
- 6. For all classes, riders will upload a video to DigitalHorseShow.com of the assigned test, pattern or jump course, depending upon the class entered. Please refer to the video guidelines.
- 7. Team points will be calculated by taking the points of the highest placed rider in each division. Overall team results will be announced
- 8. Points earned by teams or individuals during the IHSA Online Horseshow do not count towards any regular post season competition or rider advancement.
- 9. Participation in the IHSA Online Horseshow has no impact on IHSA member's eligibility. The only exception is for new riders in Classes 1 and 11. Please refer to IHSA Rule 8102-A1 and Rule 9102-A1 for specific information.
- 10. The IHSA reserves the right to divide entries geographically should there be significant entries.
- 11. Appropriate show attire should be worn.

#### ALL ENTRY FEES ARE NON-REFUNDABLE ONCE THE SHOW HAS CLOSED.

Should an individual or team enter the horse show and/or upload a video by mistake, entry fees may be refunded only during the entry period. Please contact <a href="mailto:support@horseshow.live">support@horseshow.live</a> for assistance.

# Video Guidelines

- 1. Videos of patterns and courses should not be edited but rather a continuous film from the beginning to the end.
- 2. The videographer should stand outside of the ring/arena approximately halfway down the long side. Videos may be shot using a cell phone or video camera.
- 3. Do your best to ensure that the lighting is sufficient. It is recommended that you review your video prior to uploading.
- 4. Upload the videos to DigitalHorseShow.com.

# IHSA Disclosure Statement



This entry constitutes an agreement and affirmation that the institution making it, and each of its riders, coaches and trainers shall accept and abide by the rules of the IHSA and of the Show, that each rider is eligible as entered, that they will accept as final any rulings of the IHSA with respect to their conduct and each entry agrees to defend and hold the IHSA, its directors, officials, employees and all persons, stables or other entities providing facilities, horses or equipment for the Show, harmless for any claim, action or suit, for injury, property damage or death sustained during participation in the show by the entity, his or her coach, trainer or visitors.

Furthermore, the institution, riders, coaches, trainers, and/or any affiliate, agent, and/or representative of the foregoing, hereby acknowledge and recognize that competing in an IHSA event and/or show may result in substantial and serious injury, including, but not limited to, maiming, paralysis, and/or death; that all of the foregoing persons openly and freely accept all of the potential risks associated with participation in an IHSA event and/or show; and they agree to waive, release, and hold harmless the IHSA, and/or any members, agent, and/or affiliates of the IHSA, from any and all actions, causes of action, suits, debts, promises, damages, judgments, claims, and/or demands whatsoever, in law and/or equity, as well as agree to defend and indemnify the IHSA, its members, agents, and/or affiliates, from any threatened and/or actual liability.



# Your Best Hay

"Farming is in our blood. Providing great service and products to our customers has been passed on down through generations of my family."

-Chris Johnson, Owner

# Official Supplier of the IHSA

Hay / Bedding / Grain
EasternHay.com| 845-855-3291 | Pawling, NY







WORLD EQUESTRIAN CENTER®

Quality. Class. Distinction.



# YOUR HORSE IS SPECIAL. HIS SUPPLEMENT PROGRAM SHOULD BE TOO.

# Support him every day with SmartPaks

Feeding supplements every day is key to supporting a healthy horse. With SmartPaks, you get the right dose every time with pre-measured Paks, the freshest supplements due to their airtight seals, and confidence that each supplement has undergone quality-control procedures.









# Hunter Seat Classes



CLASS I:	Introductory Hunter Seat Equitation
CLASS 2A:	Pre-Novice Hunter Seat Equitation
CLASS 2B:	Novice Hunter Seat Equitation
CLASS 3:	World Equestrian Center Limit Hunter Seat Equitation on the Flat
CLASS 4:	World Equestrian Center Limit Hunter Seat Equitation Over Fences
CLASS 5:	Intermediate Hunter Seat Equitation on the Flat
CLASS 6:	Intermediate Hunter Seat Equitation Over Fences
CLASS 7:	Open Hunter Seat Equitation on the Flat
CLASS 8:	Open Hunter Seat Equitation Over Fences
CLASS 9:	Alumni Hunter Seat Equitation on the Flat
CLASS 10:	Alumni Hunter Seat Equitation Over Fences

# Western Classes



CLASS II: Beginner Western Horsemanship

CLASS 12A: Rookie A Western Horsemanship

CLASS 12B: Rookie B Western Horsemanship

CLASS 13: Level I Western Horsemanship

CLASS 14: Level II Western Horsemanship

CLASS 15: Level II Ranch Riding

CLASS 16: Open Western Horsemanship

CLASS 17: Open Reining

CLASS 18: Alumni Western Horsemanship

CLASS 19: Alumni Ranch Riding\*

\*Please note that this is not an official IHSA division; it is offered solely through this online format in lieu of Alumni Reining in an effort to increase participation. In order to be eligible to compete in this class, Alumni riders should not be eligible for Class 11 and have a degree of skill equal to at least Class 14 Level II Horsemanship. Please refer to IHSA Rule 6500 Western Ranch Riding for details about the division and riding guidelines.

# Hunter Seat Equitation Tests



Students are asked to demonstrate the following elements in any order displaying proper organization and horsemanship. The intent of this format is that students should plan and execute a smooth and accurate performance. The length of submissions should coincide within the time frame set forth for each division. The following information is also available to be downloaded from DigitalHorseShow.com.

#### CLASS I: INTRODUCTORY HUNTER SEAT EQUITATION

Students will execute the following requirements within a 2-3 minute period:

- Walk to the left and right.
- Rising trot to the left and right.
- Halt.
- Demonstrate two-point position at the trot to the left and right.
- Line up on center line with back to the camera to determine completion of the demonstration ride.

#### CLASS 2A: PRE-NOVICE HUNTER SEAT EQUITATION

Students will execute the following requirements within a 3-4 minute period:

- Walk to the left and right.
- Rising trot to the left and right.
- Halt.
- Demonstrate two-point position at the trot to the left and right.
- Canter to the left and the right.
- Line up on center line with back to the camera to determine completion of the demonstration ride.

## **CLASS 2B: NOVICE HUNTER SEAT EQUITATION**

Students will execute the following requirements within a 3-4 minute period:

- Walk to the left and right.
- Rising trot to the left and right.
- · Halt.
- Demonstrate two-point position at the trot to the left and right.
- Canter to the left and the right.
- Line up on center line with back to the camera to determine completion of the demonstration ride.

# Hunter Seat Equitation Tests



# CLASS 3: WORLD EQUESTRIAN CENTER LIMIT HUNTER SEAT EQUITATION

Students will execute the following requirements within a 3-4 minute period:

- Walk to the left and right.
- Rising trot to the left and right.
- Sitting trot to the left and right.
- · Halt.
- Demonstrate two-point position at the trot to the left and right.
- Canter to the left and right.
- Line up on center line with back to the camera to determine completion of the demonstration ride.

#### **CLASS 5: INTERMEDIATE HUNTER SEAT EQUITATION**

Students will execute the following requirements within a 3-4 minute period:

- Walk to the left and right.
- Rising trot to the left and right.
- Demonstrate a lengthening of stride at the rising trot.
- Sitting trot to the left and right.
- Halt.
- Canter to the left and right.
- Demonstrate a change of direction at the canter with a change of lead. Change may be flying or simple.
- Line up on center line with back to the camera to determine completion of the demonstration ride.

## **CLASS 7: OPEN HUNTER SEAT EQUITATION**

Students will execute the following requirements within a 4-5 minute period:

- Walk to the left and right.
- Rising trot to the left and right.
- Sitting trot to the left and right.
- Canter to the left and right.
- Demonstrate a change of direction at the canter with a change of lead.
   Change may be flying or simple.
- Halt. Riders must drop their irons with the option of crossing them. Rising trot to the left and right and sitting trot to the left and right without irons.
- Line up on center line with back to the camera to determine completion of the demonstration ride.

# Hunter Seat Equitation Tests



### **CLASS 9: ALUMNI HUNTER SEAT EQUITATION**

Students will execute the following requirements within a 3-4 minute period:

- Walk to the left and right.
- Rising trot to the left and right.
- Sitting trot to the left and right.
- Halt.
- Canter to the left and right.
- Line up on center line with back to the camera to determine completion of the demonstration ride.

# Horsemanship Challenge

Students will video the answers to the Horsemanship Challenge questions and submit directly to IHSA National Secretary, Cricket Stone Morris via <a href="mailto:email

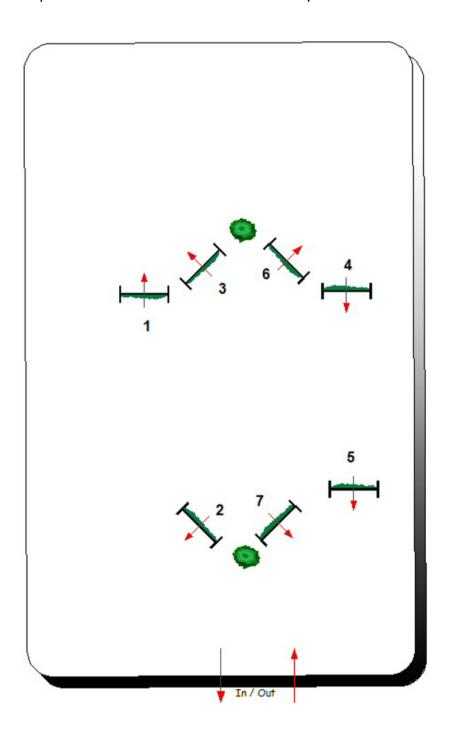
Videos may be no longer than 3 minutes total. There is no entry fee for this class.

CLICK HERE FOR HORSEMANSHIP CHALLENGE QUESTIONS
AND SUBMISSION INFORMATION



# COURSE # I

Class 4: World Equestrian Center Limit Hunter Seat Equitation Over Fences



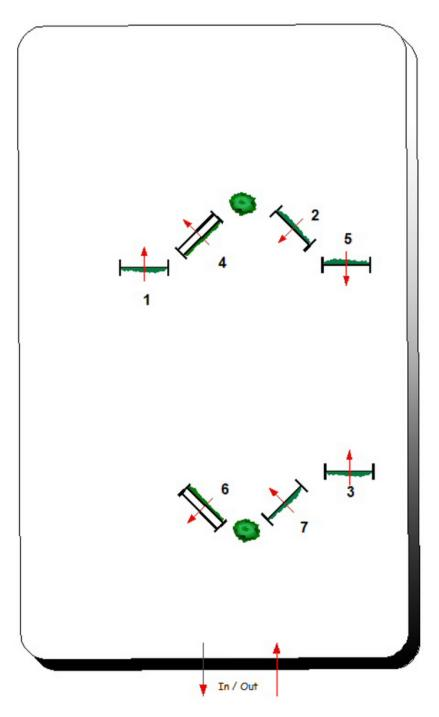
**FENCES 1-7** 

The line from Fence 4 - Fence 5 should be at least five strides.



# COURSE # 2

Class 6: Intermediate Hunter Seat Equitation Over Fences



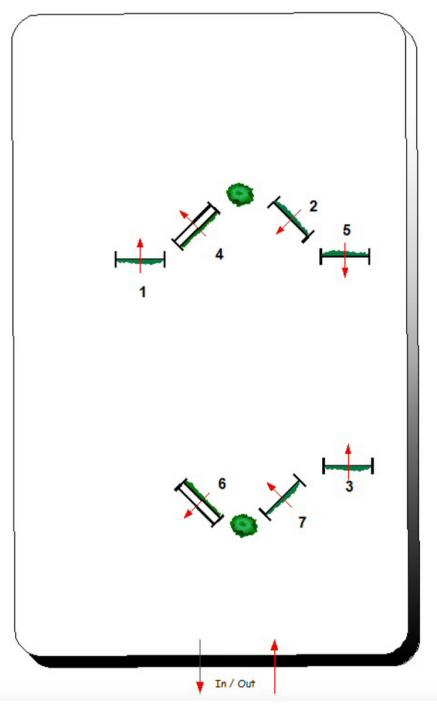
## **FENCES 1-7**

Bending lines (fence 3-4 and fence 5-6) should be five or six strides, if possible.



# COURSE # 3

Class 8 : Open Hunter Seat Equitation Over Fences



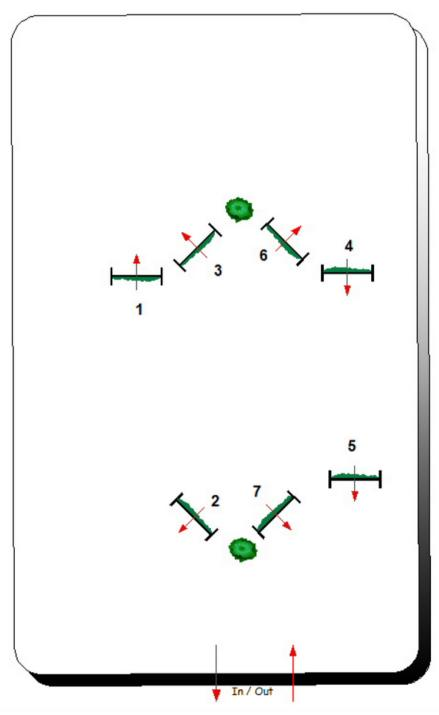
**FENCES 1-7** 

Bending lines (fence 3-4 and fence 5-6) should be five or six strides, if possible.



# COURSE # 4

Class 10 : Alumni Hunter Seat Equitation Over Fences



**FENCES 1-7** 

The line from fence 4 to fence 5 should be at least five strides.



# THE official HELMET AND GLOVE OF THE IHSA





# Western Patterns



Pattern assignments are listed below for each class. All horsemanship patterns are available at <a href="www.ihsainc.com/events/semi-finals">www.ihsainc.com/events/semi-finals</a> under Approved Western Patterns.

IHSA Reining Patterns can be found at <a href="www.ihsainc.com/membership/rules">www.ihsainc.com/membership/rules</a> and the NRHA Reining Patterns are accessible at on NRHA website <a href="here">here</a>.

All patterns will be available to download from the DigitalHorseShow.com platform.

CLASS II:	Beginner Western Horsemanship – Beginner Pattern K
CLASS 12A:	Rookie A Western Horsemanship – Rookie Pattern E
CLASS 12B:	Rookie B Western Horsemanship – Rookie Pattern P
CLASS 13:	Level I Western Horsemanship – Level I Pattern L
CLASS 14:	Level II Western Horsemanship – Level II Pattern V
CLASS 15:	Level II Ranch Riding – Level II Ranch Riding Pattern C
CLASS 16:	Open Western Horsemanship – Open Pattern W
CLASS 17:	Open Reining – NRHA Pattern 3
CLASS 18:	Alumni Western Horsemanship – Level I Pattern L
CLASS 19:	Alumni Ranch Riding – Level II Ranch Riding Pattern C

